### **Department of Botany**



Janta College Bakewar, Etawah
Affiliated to CSJM University Kanpur ,UP

# Welcome to NAAC Peer Team





**Department of Botany** 

- **Established in 1960**
- ► Sanctioned posts in Botany -03
- **Co-ordinator**

Dr. Lalit Gupta (Professor and Head)



**Teacher** 

Miss Irum Saleem (Assistant professor SF scheme)

Vacant -02 Post

#### Teacher's Profile

#### Irum Saleem

- •<u>M.Sc.</u>, <u>M.A.</u>
- •D.El.Ed.
- •CTET, TET QUALIFIED
- •B Grade certificate in computer
- Calligrapher

#### **Supporting Staff**

Mr. Vinay Kumar Shukla (Lab Assistant)

Mr. Manoj (Lab Attendant )

## Seats

- **UG** (Botany) 160
- Current Strength-160



#### **Course and Curriculum**

Department follows NEP 2020 since 2021-22 as per instruction of university. Semester system




### **Teaching Methods**

- ► Chalk & Talk method
- Assignment/ProjectsPracticals
- Study tour
- Student Seminars
- Remedial classes
- field visits



## **Evaluation**

- Question answer in class
- Mid term exams
- Assignments
- Project
- **▶** End term exam
- Student presentation of assignments



## Results

Year	UG (%)	
2018-2019	89%	
2019-2020	90%	
2020-2021	95%	
2021-2022	96%	
2022-2023	98%	

## Micro Teaching By Students




## Laboratory







### **Herberium Collection**







## **Models Prepared By Students**














#### Auto Watering System Soil Profile





## **Transpiration Model**





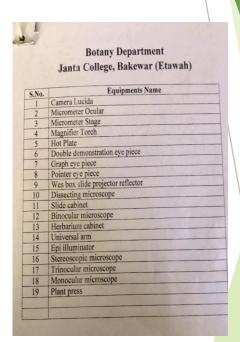
## **Research Projects**

- \*Flora of a city/Village.
- \*Rare and Endangered species.
- \*Air pollution.
- \*Plant disease identification in farms, nurseries and orchards.

## **Equipment List**

- 1-Camera Lucida
- 2-Micrometer Ocular
- 3-Micrometer Stage
- 4- Magnifier Torch
- 5-Hot Plate
- 6- Double demonstration eye piece
- 7- Graph eye piece
- 8- Pointer eye piece
- 9- Wes box slide projector reflector
- 10- Dissecting microscope

- 11- Slide Cabinet
- 12-Binocular Microscope
- 13-Herbarium cabinet
- 14- universal arm
- 15-Epi illuminator
- 16-Stereoscopic Microscope
- 17- Trinocular
- 18-Mononocular Microscope
- 19-Plant press




## INSTRUMENTS

#### **MICROSCOPE**



DISSECTING MICROSCOPE (10)



MONOCULAR MICROSCOPE (02)



HSA MICROSCOPE (67)

#### MICROSCOPE



STEREO MICROSCOPE (01)



BINOCULAR MICROSCOPE (02)



TRINOCULAR MICROSCOPE (05)

## Specimen Collection By Students







## **Miniature Gardens**











## Hydroponic





#### ► Visit to Orchard September, (2022)



Janta College Bakewar, Etawah



## Educational Tour of Botanical Garden (NBRI) (Lucknow)





#### एक दिवसीय शैक्षिक भ्रमण कार्यक्रम का हुआ आयोजन



चेतना कार्यालय/बकेवर। जनता कॉलेज बकेवर, के जंतु विज्ञान विभाग, वनस्पति विज्ञान विभाग एवं बायोटेक्नोलॉजी विभाग के छात्र— छात्राओं के लिए एनबीआरआई बोटैनिकल गार्डन, लखनऊ तथा नवाब वाजिद अली शाह जूलॉजिकल गार्डन, लखनऊ एकदिवसीय शैक्षिक भ्रमण कार्यक्रम आयोजित किया गया। कार्यक्रम संयोजक डॉलित गुप्ता के निर्देशन में छात्र—छात्राएं बस द्वारा लखनऊ गए। लखनऊ पहुंचकर एनबीआरआई के डॉप्रसाद के निर्देशन में छात्र—छात्राओं ने कंजरवेटरी, सायकस गार्डन, ब्रायोफाइट गार्डन, टेरिडोफाइट गार्डन का अवलोकन किया तथा जानकारी को डायरी में नोट भी किया। इस भ्रमण कार्यक्रम को सफल बनाने में प्रो ईरम सलीम, डॉशिती यादव, रमेश चंद्र एवं रितेश का विशेष योगदान रहा।



## Zoological park, Lucknow





#### **Placements**

- •Ragini Tripathi -BAMS , Gwalior (2022)
- Deepa -BAMS Government Autonomous Ashtang Aurvedic College, Indore (2022)
- •Vansh Vikram Rathore -BAMS Major SD Singh Ayurvedic Medical College And Hospital ,Farrukhabad (2023)

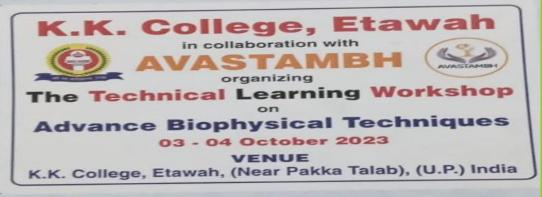
#### Participation In National Workshop By UG Botany Students

#### The Technical Learning Workshop

On Advance biophysical Techniques









#### **Science Exhibition**





#### Got 1st position

ाता कालेज बकेवर, इटावा 🤹

🕦 जनता कॉलेज, बकेवर (इटावा) 😽

परम्परागत कृषि विकास योज







## Thank You





